

Office of Research Services

March 1, 2024



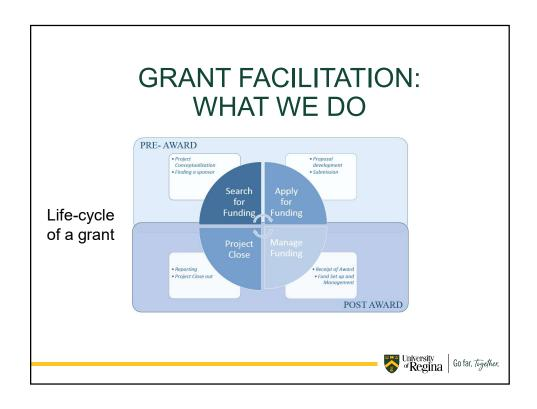
GRANT FACILITATION: WHO WE ARE

Grant Facilitators, aka, 'The Dream Team'

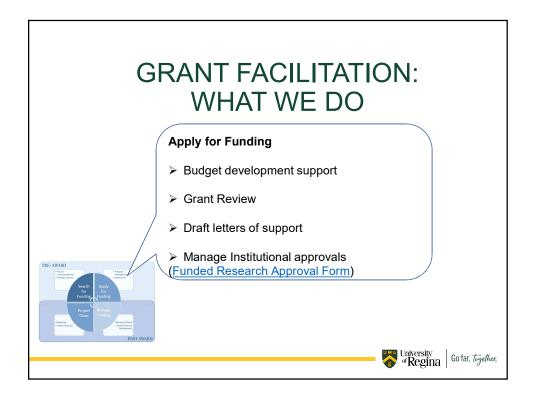
- Barb Flynn (Social Sciences and Humanities)
- Somiraa Said (Health)
- Liz Vanderlinde (Natural Sciences and Engineering)
- Michelle Beitel (Institutional and Manager)

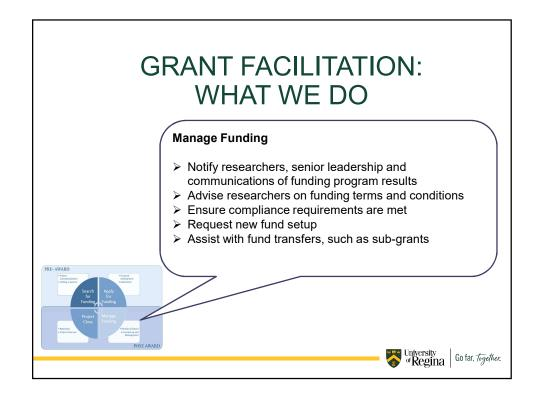












GRANT FACILITATION: WHAT WE DO

Project Closeout

- > Request extensions, or other project amendments
- > Provide support for reporting





GRANT FACILITATION: WHY WE DO IT

- Research funding resources are limited and funding programs are increasingly competitive
- The requirements of funding agencies are becoming more complicated (EDI, data management, open access, research security and cybersecurity, Research Partnerships risk assessment etc.)
- Promote the U of R signature research strengths in Climate and the Environment, Digital Futures, Living Heritage, and Health and Wellness (2020-25 Research Action Plan)
- Align with the five pillars of the 2020-25 Strategic Plan "All Our Relations: kahkiyaw kiwâhkômâkaninawak"



TOP TEN

- 1. Start EARLY!
- 2. Be as specific as possible, have clear objectives
- 3. Write to the reviewers and the review criteria (know your audience and how you will be evaluated)
- 4. Involve your stakeholders
- 5. Read the instructions
- 6. Try to balance novelty, significance, and feasibility
- 7. Make sure the Method is really clear, linear, and related to your timeline
- 8. Appropriateness and justification for the budget
- Take advantage of available resources (previously successful applications, peer review, current or previous committee members, Tri-Council leaders etc)
- 10. Don't overlook knowledge translation/mobilization, EDI, student (HQP) training, or other 'accessory' sections of the application



TOP TEN

- 1. Start EARLY!
- 2. Be as specific as possible, have clear objectives
- 3. Write to the reviewers and the review criteria (know your audience and how you will be evaluated)
- 4. Involve your stakeholders
- 5. Read the instructions
- 6. Try to balance novelty, significance, and feasibility
- 7. Make sure the Method is really clear, linear, and related to your timeline
- 8. Appropriateness and justification for the budget
- Take advantage of available resources (previously successful applications, peer review, current or previous committee members, Tri-Council leaders etc)
- 10. Don't overlook knowledge translation/mobilization, EDI, student (HQP) training, or other 'accessory' sections of the application

Connect with a Research Facilitator EARLY AND OFTEN!



GRANT FACILITATION: WHEN WE DO IT

 Aim to submit a draft application at least two weeks before the submission date, or by the internal deadline, whichever is first

Important deadlines:

- · Cohort program Expression of Interest deadline is April 10, 2024
- President's Research Seed Grant and SSHRC Explore Grant May 15, 2024
- NSERC Discovery Grant NOI, August 1, 2024 and full application, November 1, 2024
- Health CIHR project grant two intakes in fall (August/September) and spring (February/March)
 - SHRF establishment grant; Eligibility: January, Application: March



GRANT FACILITATION: WHERE WE DO IT

- · Anywhere!
 - > The Office of Research Services is now located in CK227
 - ➤ Zoom
 - > Email (first name.last name@uregina.ca)
 - Phone: 337-3240 (Somiraa); 337-2372 (Liz); 585-5383 (Barb); 337-2479 (Michelle)



Questions for Panelists:

- 1. Ask for brief introduction
- 2. What is your best advice for an effective grant?
- 3. Describe the kinds of support you've received from the ORS and how they were valuable
- 4. What is your most memorable reviewer comment? How do you manage rejection?
- 5. What is your role in supporting researchers (ADRs)

